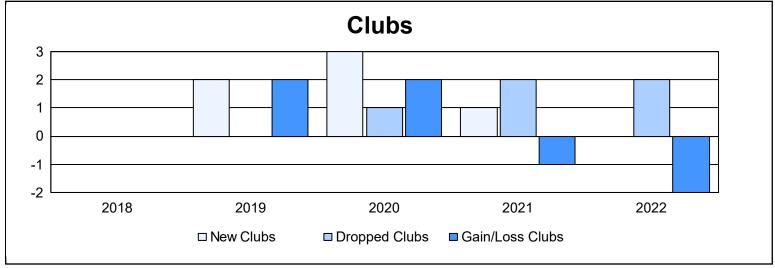
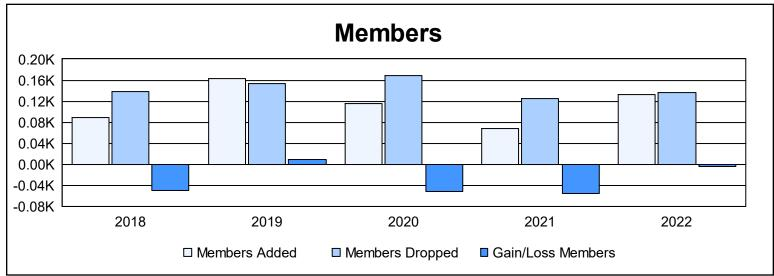
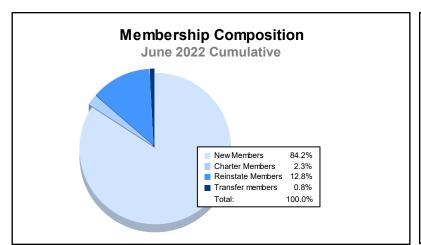
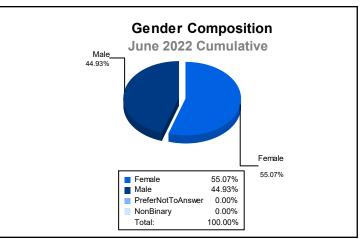
District 51 E As of June 2022 Cumulative

Year	New Clubs	Dropped Clubs	Gain/ Loss Clubs	New Members	Charter Members	Reinstate Members	Transfer Members	Total Member Added	Total Members Dropped	Gain/ Loss Members
2017-2018	0	0	0	84	4	0	0	88	138	-50
2018-2019	2	0	2	94	43	21	4	162	153	9
2019-2020	3	1	2	76	35	2	3	116	168	-52
2020-2021	1	2	-1	54	9	4	1	68	124	-56
2021-2022	0	2	-2	112	3	17	1	133	137	-4
Average	1	1	0	84	19	9	2	113	144	-31









MBR0065 Page 2 of 2 8/10/2022 3:05:02PM